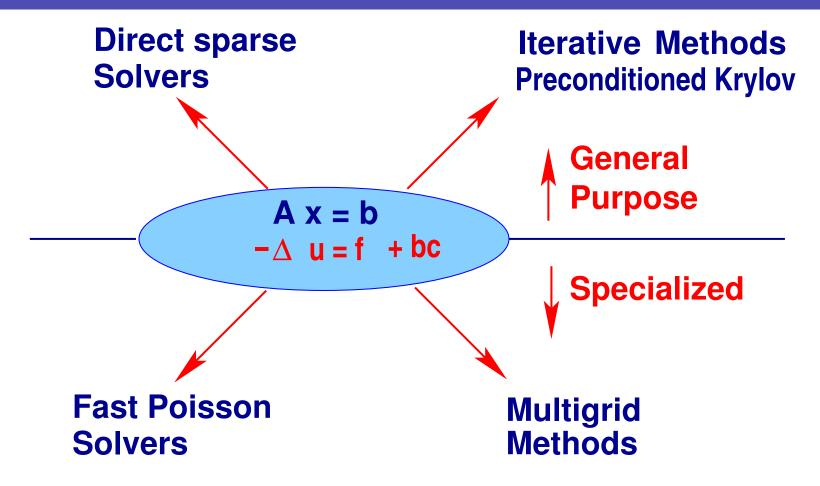
SPARSE GAUSSIAN ELIMINATION

(introduction)

- Gaussian elimination dense case
- Variants
- Main computational kernels
- Gaussian elimination in sparse case: a preview
- Graph model of elimination

Solving sparse systems today



Background. Three types of methods:

Direct methods : based on sparse Gaussian eimination, sparse Cholesky,..

Iterative methods: compute a sequence of iterates which converge to the solution - preconditioned Krylov methods..

Special purpose methods: Multigrid, Fast-Poisson solvers, ...

Remark: The first 2 classes of methods have always been in competition.

> 40 years ago solving a system with n = 10,000 was a challenge [Now you can solve this in a fraction of a second on a laptop]

Quotation from R. Varga's book on iterative methods [1962]

"As an example of the magnitude of problems that have been successfully solved by cyclic iterative methods, the Bettis Atomic Power Laboratory of the Westinghouse Electric Corporation had in daily use in 1960 a 2-dimensional program which would treat as a special case Laplacean-type matrix equations of order 20,000."

He adds in footnote: (paraphrase) the program was written for the Philco-2000 computer which had 32,000 words of core storage (32K-words!). "Even more staggering": Bettis had a 3-D code which could treat coupled matrix equations of order 108,000.

Sparse direct methods made huge gains in efficiency. They are very competitive for 2-D problems.

➤ 3-D problems lead to more challenging systems [inherent to the underlying graph]

Difficulty:

• No robust 'black-box' iterative solvers.

At issue Robustness in conflict with efficiency.

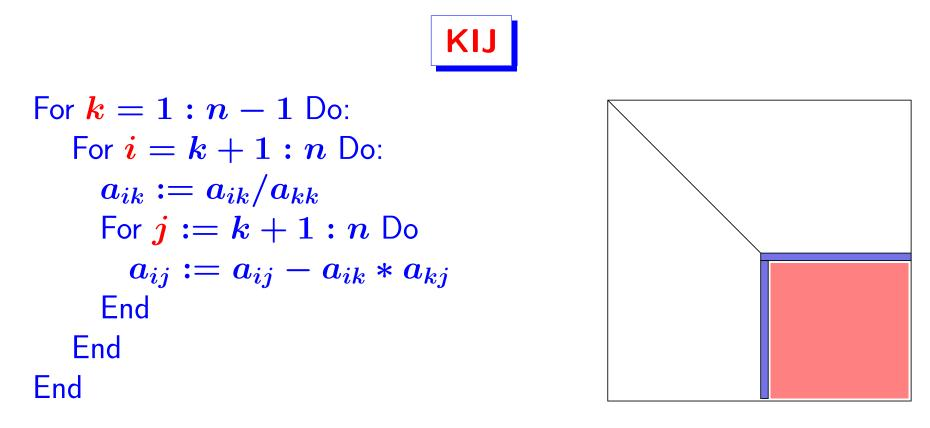
Iterative methods are starting to use some of the tools of direct solvers to gain 'robustness'

Gaussian Elimination. Variants

Recall: Gaussian Elimination has 3 nested loops.

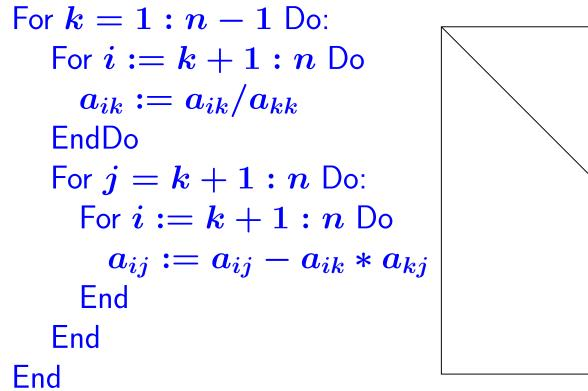
- The three loop indices are denoted by k, i, j
- > We can order each of the loops differently.
- A total of 6 different algorithms [more if we add blocking]: kij, kji, ijk, ikj, jki, jik.
- ► IMPORTANT: these algorithms are equivalent. Same operations are done in a different order
- Therefore same operation counts
- Find the analogous algorithms for Matrix-matrix multiplication





- This is the KIJ variant of GE [hint: read the loop indices]
- Also known as the "Outer product" form
- Main drawback: rank-one update matrix at each step.
- \succ Can also have a KJI version [flip loops i and j]

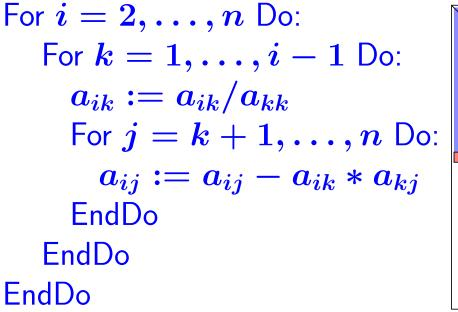


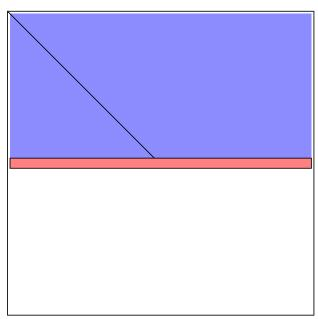


Can we swap loops k and j ['delay the k-loop']
Consider first the KIJ (row) version [flip loops k and i]

Gaussian Elimination. IKJ variant







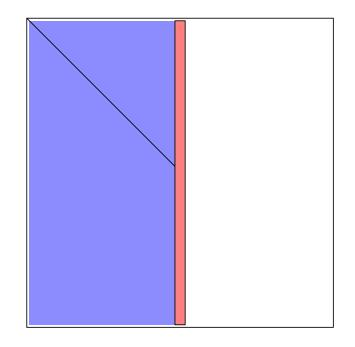
- Also known as the 'up-looking LU'
- Row-oriented 'delayed update' algorithm
- Can also have a column version [very common]

Gaussian Elimination. JKI or 'Left-looking LU'



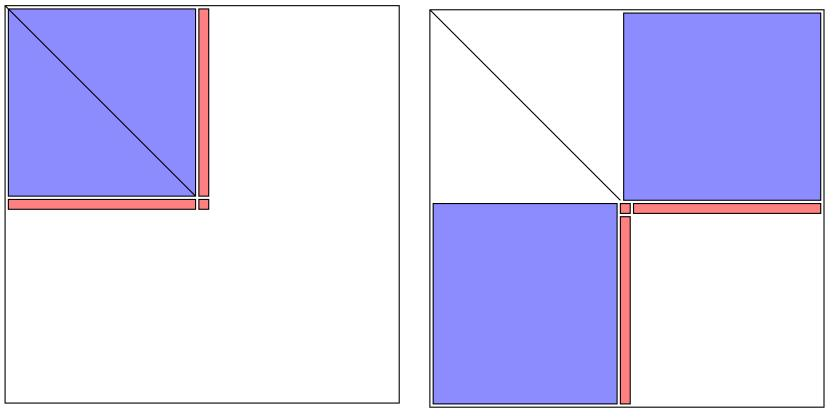
for j=1:n
for k=1:j-1
$$A(k+1:n,j) = A(k+1:n,j) - ...$$

 $A(k,j)*A(k+1:n,k);$
end
 $A(j+1:n,j) = A(j+1:n,j) / A(j,j);$
end





Other variants



IJK variant (dot product) Crout

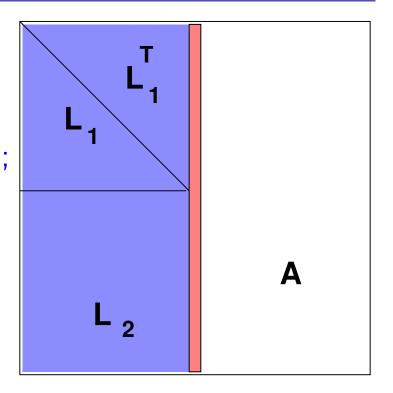
Also: corresponding variants of Cholesky – We will only look at the adaptation of the JKI variant of Cholesky..

- Gauss

Column Cholesky (compare with JKI – Gauss)

for j=1:n
for k=1:j-1
$$A(j:n,j)=A(j:n,j)-A(j:n,k)*A(j,k)$$

end
 $A(j,j) = sqrt(A(j,j));$
 $A(j+1:n,j) = A(j+1:n,j)/A(j,j);$
end



> Column j of A [L-part] becomes column j of L.

– Gauss

▶ We will often consider Sparse Cholesky because: 1) the SPD case is important; 2) certain aspects are simpler than Gauss; 3) Generalizations are easy..

Sparse Column Cholesky: same as above algorithm but implemented in sparse mode

Number of operations.The total number of multiplicationsrequired to compute the Cholesky factor L of a matrix A is givenby

$$\sum_{k=1}^{n-1}(\eta_k^2-1)$$
 .

where η_k is the number of nonzero entries in the k-th column of L

Proof:

Consider only the KIJ version of Cholesky which is equivalent.

 \blacktriangleright Rank-1 update at each step is $A^{(k)} = A^{(k-1)} - v_k v_k^T$, where [using matlab notation]

$$v_k = [zeros(1,k), A^{(k-1)}(k,k+1:n)]^T$$

> Only lower part is done - so cost is $(\eta_k - 1)\eta_k$.

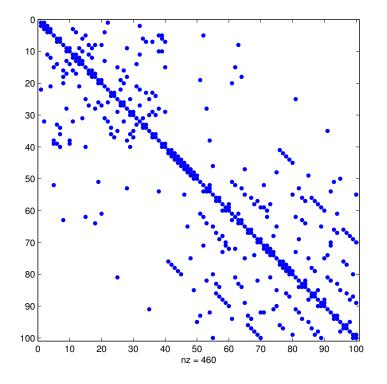
▶ Must add $\eta_k - 1$ scaling operations (mult. by inverse). Total: $\eta_k^2 - 1$

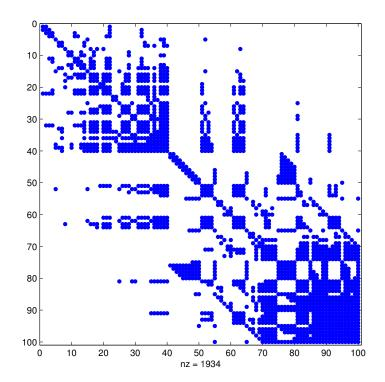
> OK - but η_k's not known in advance. Dense case η_k = n-k+1
 > Storage: Σⁿ_{k=1} η_k

Sparse solvers

Need to develop sparse versions: sparse operations

Major new consideration: Fill-in.





– Gauss

These variants will lead to different computation kernels

Gaussian Elimination. Graph model

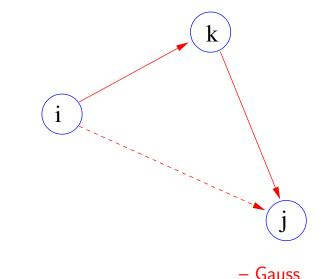
What happens to the graph when a node is eliminated?

Eliminating a node x in Gaussian elimination amounts to 1. Deleting node x and its adjacent edges from the graph 2. Adding edges to the graph between any two nodes that were adjacent to x.

> Notation: $A^{(k)}$ = matrix at k-th step of elimination

Another viewpoint:AtstepkofGaussianElimination, afill-inisintroduced in position(i, j)iff

$$a_{ik}^{(k-1)}
eq 0 \ \& \ a_{kj}^{(k-1)}
eq 0$$



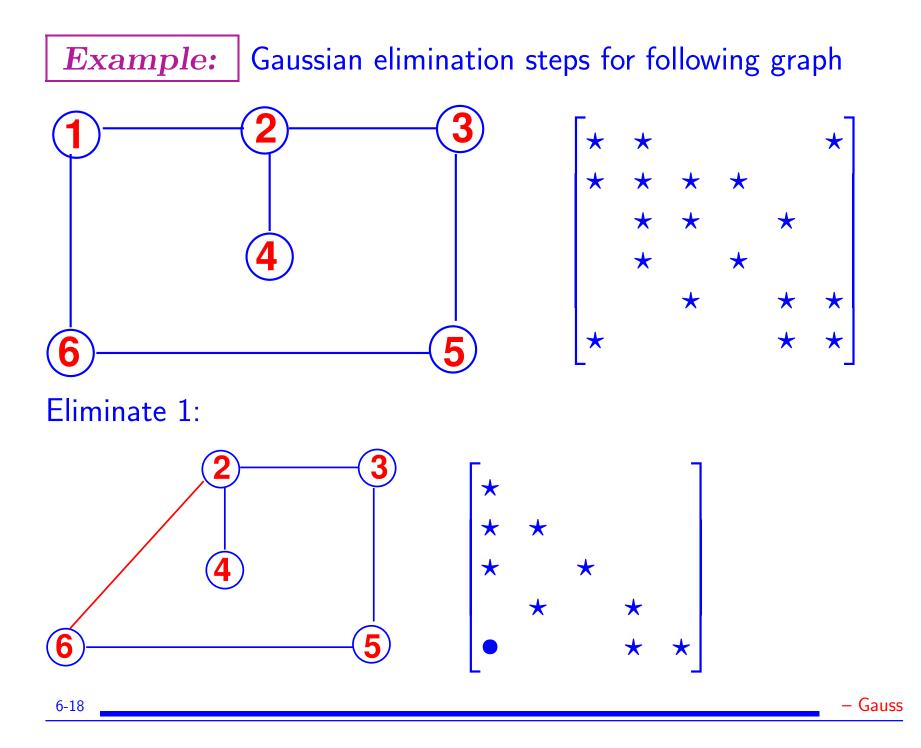
A seminal paper:

S. Parter, "*The use of linear graphs in Gauss elimination*", SIAM review, vol. 3, (1961), pp. 119-130.

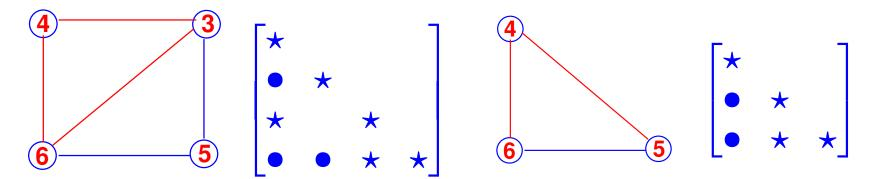
Gave a major impetus to the use of the graph theory approach to sparse matrix techniques.

Foundation for some of the major ideas (e.g. elimination trees) to come even much later.



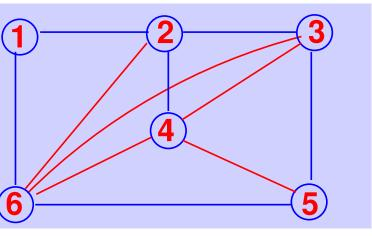


Eliminate 2 and then 3:



Two more steps [omitted - they involve no fill-in]

Filled graph= final graph in- 1cluding initial graph and all fill edges.Notation $G^F = (V, E^F)$. Note: $|E^F|$ measures the memory requiredfor GE to solve the problem.

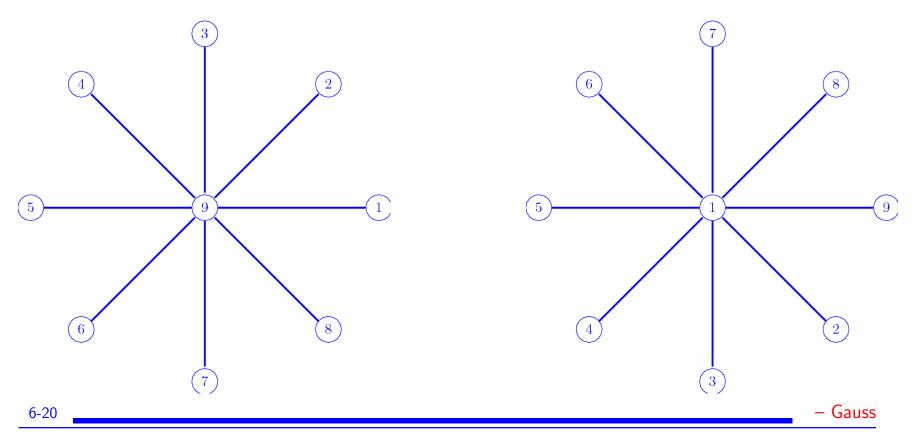




Gaussian Elimination. The fill path theorem

A Fill-path is a path between two vertices i and j in the graph of A such that all vertices in the path, except the end points i and j, are numbered less than i and j.

What are all the fill-paths for the two examples below



THEOREM [Rose-Tarjan] There is a fill-in in entry (i, j) at the completion of the Gaussian elimination process if and only if, there exists a fill-path between i and j.

Example of application: Separating a graph \equiv finding 3 sets of vertices: V_1, V_2, S such that $V = V_1 \cup V_2 \cup S$ and V_1 and V_2 have no couplings. Labeling nodes of S last prevents fill-ins between nodes of V_1 and V_2 .

Mhat are all the fill-edges for the previous examples (star graphs)

